

PRODUCT NAME: CRYSTAL GARDEN 6LT PENDANT

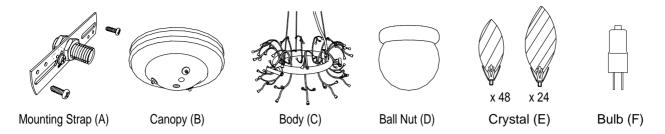
ITEM NUMBER: 30444CGGL

Please consult your electrician for hanging fixture and wiring.

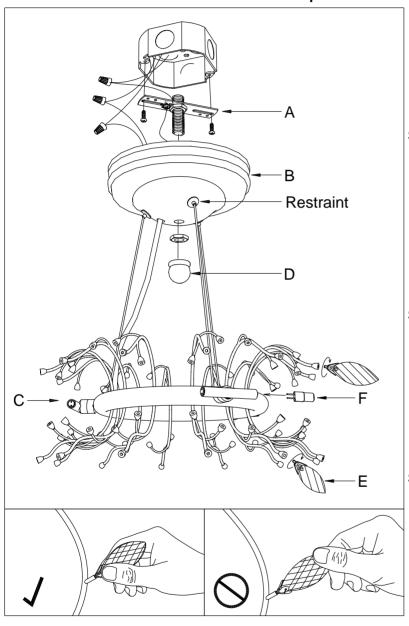


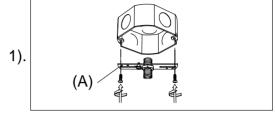
G4 6X20W (Bulb included)

IMPORTANT: Turn off the power at the main fuse or circuit breaker box before starting installation.

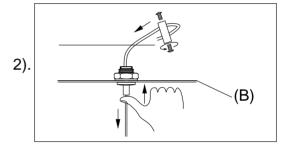


Locate all hardware & components before discarding packaging

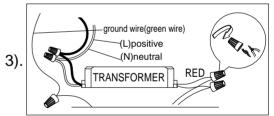




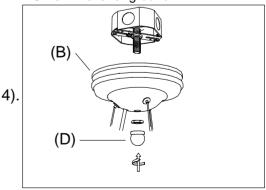
Step.1: Remove Mounting Strap (A) from fixture and install to electrical box.



Step.2: Press the wire restraint to adjust the desired length of cable and secure the cables with lock and screws.



Step.3: Wire fixtures to red wires of the transformer, wire black and white wire of the transformer to wires in outlet box. Silver wire is for ground.



Step.4: Install body (C) to Mounting Strap (A) and tighten nut and ball nut (D) on the canopy to secure. Install crystal (E) on the arm. Insert bulb (F) in the socket.